


Key Features:

- ▶ JBL premium Transducers
- ▶ 2000 W highly efficient Crown Amplification
- ► Full User Configurable DSP
- ► Maximum SPL Output: 137dB
- ▶ System Type: Self powered 15", two-way, bass-reflex
- Frequency Range (-10dB): 36Hz 21kHz
- Frequency Response (- 3dB): 44Hz 20kHz
- ► Coverage Pattern: 90 x 50
- ▶ Network Control
- ▶ JBL Engineered Application Presets
- ▶ LCD Screen and glow in the dark ink on back panel
- ► M10 Suspension Points
- ► Standard dual-angle 36mm pole cup
- ▶ Lightweight poplar plywood cabinets made structurally sound with tongue and groove joints and protected by JBL's tour proven DuraFlex[™] finish

Applications:

- ▶ The SRX815P is a powered portable PA speaker in the SRX800 series from JBL Professional. It has been designed to deliver class leading performance in a variety of applications including use as a main PA, a stage monitor, and rear and side fills. When used in conjunction with the other SRX800 full range systems and the SRX800 subs, SRX815P in an integral part of a high performance, fully configurable loudspeaker system.
- The SRX815P features premium JBL Transducers. High frequencies are handled by an annular polymer diaphragm compression driver that features a best in class 3" voice coil coupled to a 1.5" throat opening. Using a neodymium magnet, the compression driver is lightweight, efficient, and extremely powerful. This delivers very high power levels with reduced distortion and increased phase coherence resulting in smooth, crystal clear high frequencies. For Low Frequencies, the SRX815P uses a 15-inch woofer with JBL's patented Differential Drive Technology for reduced weight while maximizing power amp efficiency. 3" voice coils and dual ferrite drivers deliver exceptionally low distortion and extended low frequency response.
- The SRX815P features a full suite of onboard user configurable DSP including 20 PEQ's, 2 seconds of delay, signal generators, input mixing, amplifier monitoring, and 50 slots for recallable presets, including 7 JBL-engineered application presets. In addition, the system is compatible with V5 JBL Tunings, and features 96kHz FIR Filters, and LevelMax™ Limiting providing compatibility with our flagship Vertec and VTX touring systems.
- System control and networking is provided by Audio Architect, and a standalone application for iOS and Android. Simple wired control is provided via an Ethercon connector on the back of the system and wireless control is possible using a standard off the shelf wireless router.



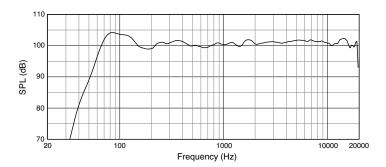
Specifications:

System:					
System Type:	Self powered 15", two-way, bass-reflex 137 dB				
Maximum SPL Output:					
Frequency Range (-10 dB):	36Hz – 21kHz 44Hz – 20kHz				
Frequency Response (-3 dB):					
Amplifier:					
System Power Rating:	2000W Peak, 1500W Continuous 40k balanced, 20k unbalanced				
Input Impedance:					
Line Input Gain:	21 dB				
Consumer Input Gain:	33 dB				
Mic Input Gain:	45 dB				
Maximum Input Level:					
Line:	20dBu				
Consumer:	8dBu				
Mic:	-4dBu				
Connectors:	Neutrik ¼ - XLR input; Neutrik XLR Output				
LED Indicators:	Power LED (Green) Network Link (Green) Network Data (Yellow)				
Cooling:	On-Demand variable speed fan				
AC Power Input:	100V - 240V~ 50/60 Hz				
AC Power Consumption (120V~):	2.2A (1/8th Power), 5.6A (1/3rd Power)				
Speaker:					
LF Driver:	2275F				
HF Driver:	2432H				
Coverage Pattern:	90 x 50				
Crossover Frequency:	2kHz				
Enclosure:					
Material:	18mm plywood				
Monitor Angle:	Yes				
Suspension/Mounting:	Dual 36mm pole socket, 12 x M10 Suspension points				
Handles:	3				
Finish:	Obsidian Duraflex™ finish				
Grille:	Powder coated, Onsidian, 14-gauge perforated steel with acoustically transparent black cloth backing				
Dimensions (L x W x H):	18.82" x 18.03" x 27.20" (478mm x 458mm x 691mm)				
Weight:	63.0 lbs (28.6 kg)				

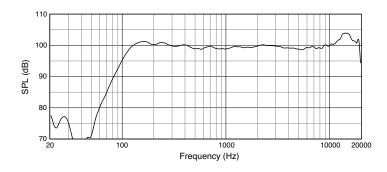
Frequency Response (Main Tuning)

110 100 100 80 70 20 100 Frequency (Hz)

Frequency Response (Monitor)



Frequency Response (Speech)



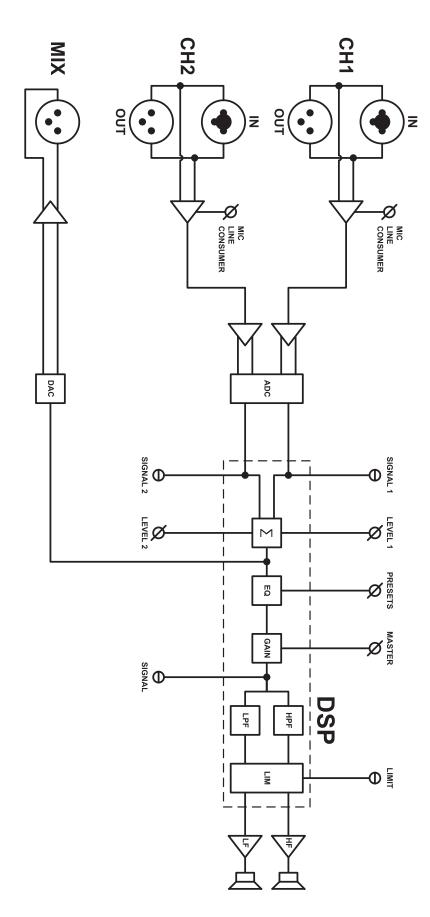
Subwoofer Preset

		SRX 812/815	SRX 835	Generic Top Box 60Hz Sub Crossover	Generic Top Box 80Hz Sub Crossover	Generic Top Box 100Hz Sub Crossover	Generic Top Box 120Hz Sub Crossover
SRX 818	Normal	SRX Sub	SRX Sub	60Hz HiPass	80Hz HiPass	100Hz HiPass	120Hz HiPass
	Cardioid 80Hz	SRX Sub Cardioid 80hz*	SRX Sub Cardioid 80hz*		80Hz HiPass Cardioid 80hz*		
	Cardioid 60Hz		60Hz Sub	60Hz HiPass Cardioid 60hz*			
SRX 828	Normal	SRX Sub	SRX Sub	60Hz HiPass	80Hz HiPass	100Hz HiPass	120Hz HiPass
	Cardioid 80Hz	SRX Sub Cardioid 80hz*	SRX Sub Cardioid 80hz*		80Hz HiPass Cardioid 80hz*		
	Cardioid 60Hz		60Hz Sub	60Hz HiPass Cardioid 60hz*			
Generic Subs	60Hz		60Hz Sub				
	80Hz	80Hz Sub	80Hz Sub				
	100Hz	100Hz Sub	100Hz Sub				
	120Hz	120Hz Sub	120Hz Sub				

^{*}The Cardioid Preset is always selected only on the rear-facing box. The two front facing boxes should be set to your selected crossover frequency, eg. 60Hz or 80Hz.

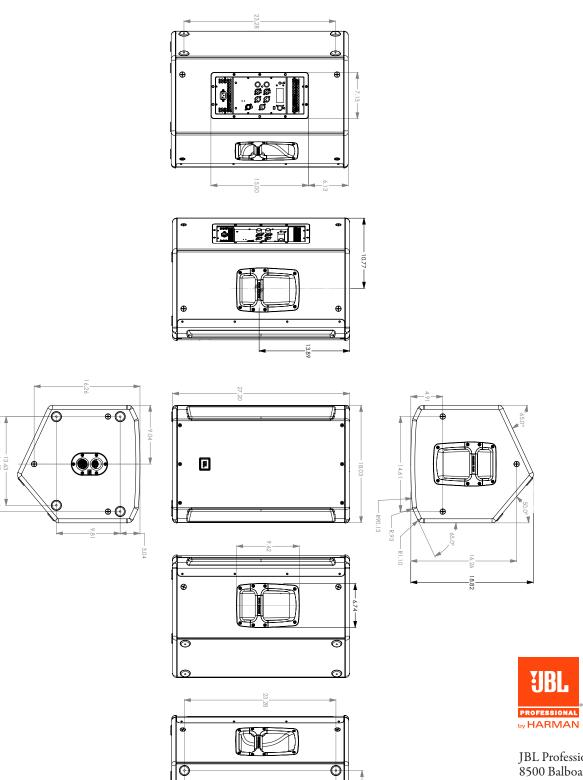


Block Diagram:





Dimensions:



JBL Professional 8500 Balboa Boulevard, P.O. Box 2200 Northridge, California 91329 U.S.A. © Copyright 2015 JBL Professional www.jblpro.com

> SRX815P CRP 02/15